

R IC, PROF

### NOTES


- 1. See Standard Drawing E 802-SNGP-01 through 10 for breakaway details and dimensions. Use post size W 6 x 9.
- (2)The fuse plate shall be 6 in. below the lowest fastener of the sign.
- 3. See Standard Drawing E 805-SGFB-01A for conduit and detector housing details.

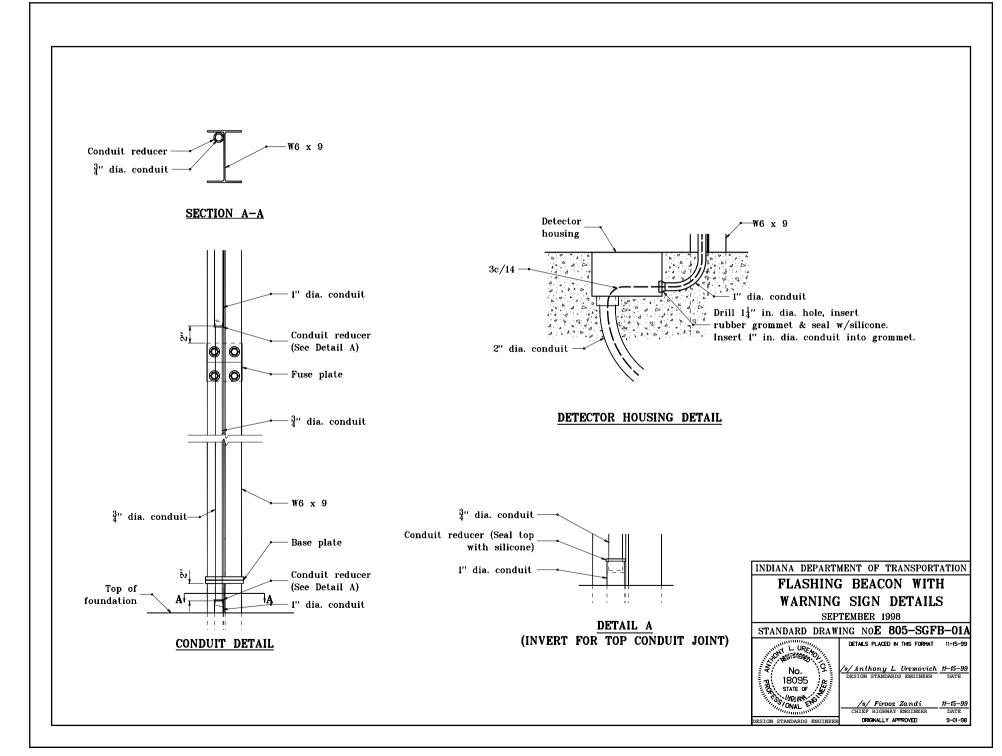
# INDIANA DEPARTMENT OF TRANSPORTATION

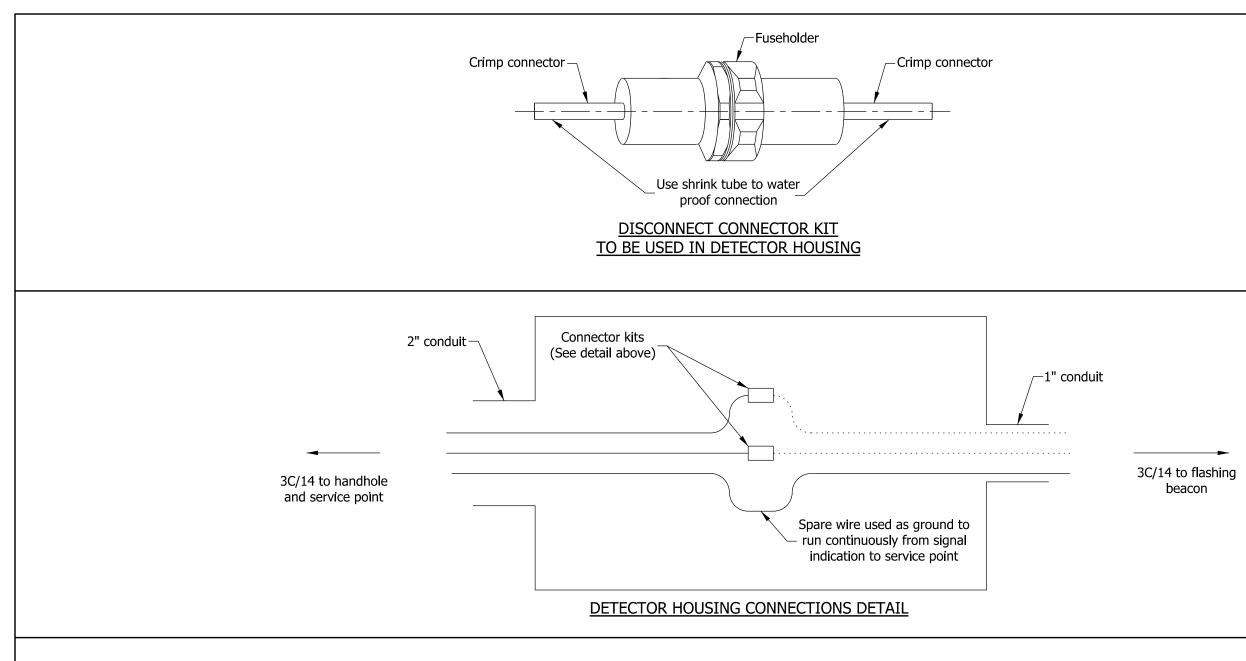
# FLASHING BEACON WITH WARNING SIGN

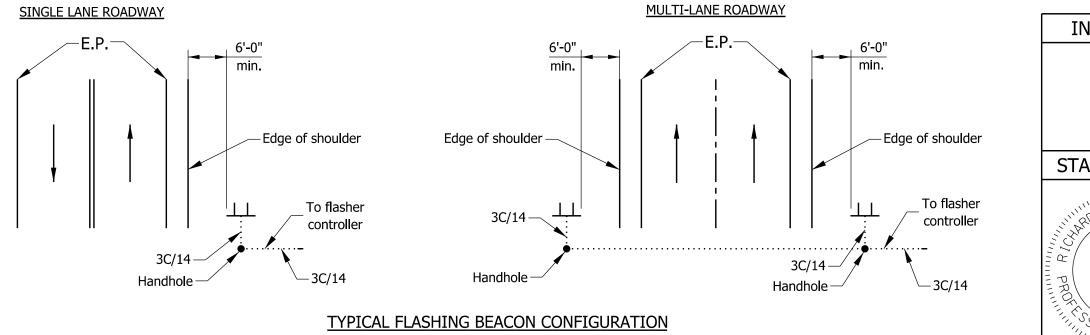
# SEPTEMBER 2012

### STANDARD DRAWING NO. E 805-SGFB-01









# INDIANA DEPARTMENT OF TRANSPORTATION

# FLASHING BEACON WITH WARNING SIGN DETAILS

# SEPTEMBER 2012

# STANDARD DRAWING NO. E 805-SGFB-02

CL Vanc	/s/ Richard L. VanCleave	09/04/12
	SUPERVISOR, ROADWAY STANDARDS	DATE
9(50)		
STATE OF	/s/ Mark A. Miller	09/04/12
WDIANA CON	/s/ mure A. muter	09/04/12
IONAL ENIN	CHIEF ENGINEER	DATE
MITTHIN WAY		

